



Date: January 15, 2003



From: WHO Collaborating Center for

Research, Training and Eradication of Dracunculiasis

Subject: GUINEA WORM WRAP-UP #129

To: Addressees

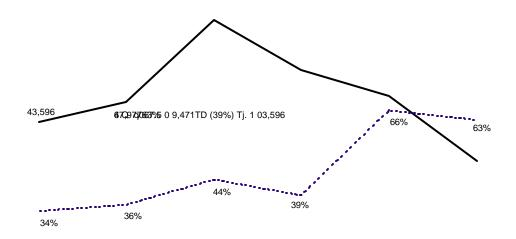
What's New in 2003?

SUDAN: FEWER CASES REPORTED, PREPARING FOR PEACE

Sudan is expected to report a total of about 35,000 cases of dracunculiasis in 2002, which would be a reduction of – 30% from the 49,471 cases which it reported in 2001, despite similar rates of reporting from endemic villages (66%, 63%) in the two years (Figure 1). Much of the reported reduction in cases is from the areas controlled by the Government of Sudan in the south (68%), compared to the areas controlled by the Sudan Peoples Liberation Movement (SPLM) in the south (-15%) of the country. The reasons for the substantial reduction in reported cases are not entirely clear, but this is the largest such reduction reported since Sudan's program intensified during the "Guinea Worm Cease Fire" in 1995: reported cases fell by –17% in 2000 and by –10% in 2001. In January-October 2002, the northern states have reported 57 indigenous cases, plus 27 cases imported from villages in the south of the country. In addition to the cases exported to northern Sudan, endemic areas in southern Sudan have exported 50 cases to Ethiopia, Uganda and Kenya in January-November 2002.

Figure 1

Sudan: Percentage of Endemic Villages Reporting and Number of Guinea Worm Cases Reported, 1997 - 2002*



In 2001, Sudan distributed more cloth filters for household use (848,576), and far more pipe filters for personal use (7.8 million) than ever before. The program has already distributed more cloth filters than that in January-October 2002: 978,245. (About 3 million additional pipe filters and 860,000 pipe filter replacement clothes were distributed in 2002.) The proportion of accessible endemic villages with cloth filters in all households increased from 63% in 2001 to 68%

OUTSIDE SUDAN: MOSTLY GHANA, NIGERIA, TOGO AND MALI

As indicated in Table 2, Gh ana, Nigeria, Togo and Mali together have reported 89% of all cases of dracunculiasis outside of Sudan so far in 2002. And one half (50%) of all those cases are concentrated in only 13 districts: 7 in Ghana, 3 in Nigeria, 2 in Mali and 1 in Togo (Table 2; map). The Carter Center/Global 2000 is providing technical assistance to each of these thirteen districts.

Data reported so far in 2002 are summarized in table 3, figures 3 and 4, and the map of West Africa (see insert).

Table 2

Status of Selected Interventions in Key Endemic Districts*

| District | Country | Cases | | Case Contai | nment Centers | Radio Messages | Worm Weeks | |
|---------------|---------|----------|------------|-------------|---------------|------------------|------------|-----------|
| | | reported | (# months) | began | quantity | Radio illessages | completed | projected |
| Zab-Tat | Ghana | 777 | (10) | 12/02 | 3 | | 10/02 | 2/03 |
| Haho | Togo | 556 | (11) | 3/02 | 1 | Yes | | 8/03 |
| Nanumba | Ghana | 542 | (10) | 12/02 | 2 | Yes | 10/02 | 2/03 |
| Tamale | Ghana | 487 | (10) | 12/02 | 2 | Yes | 10/02 | 2/03 |
| East Gonja | Ghana | 427 | (10) | 12/02 | 3 | Yes | 10/02 | 2/03 |
| West Gonja | Ghana | 387 | (10) | 12/02 | 3 | Yes | 10/02 | 2/03 |
| Ibarapa North | Nigeria | 387 | (11) | 12/02 | 1 | Yes | | none |
| Ado | Nigeria | 322 | (11) | | 0 | Yes | | 1/03 |
| Gao | Mali | 315 | (10) | 11/02 | 1 | | | none |
| Guma | Nigeria | 311 | (11) | | 0 | | | 3/03 |
| Atebubu | Ghana | 264 | (10) | | 0 | Yes | | 1/03 |
| Kintampo | Ghana | 261 | (10) | 12/02 | 1 | | 6/02 | 1/03 |
| Ansongo | Mali | 241 | (10) | | 0 | | | none |

^{*} these 13 districts reported 5,277, or 50% of all cases outside Sudan for this period (10,638)

In Ghana, increased assis(it -.hdTDt2

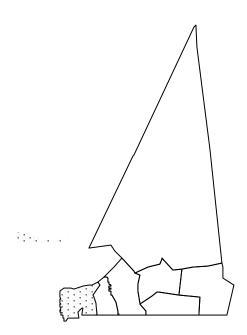
Table 3


Number of cases contained and number reported by month during 2002*

NUMBER OF CASES CONTAINED / NUMBER OF CASES REPORTED

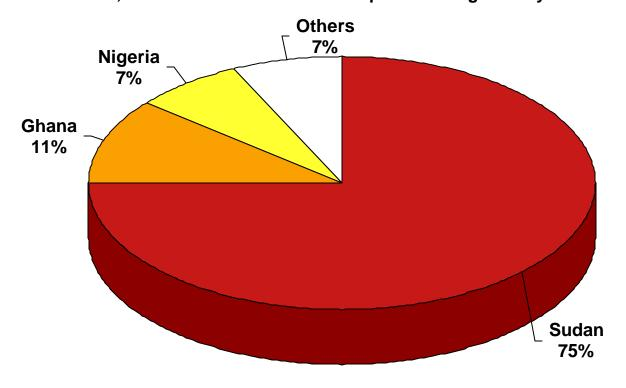
| | JANUARY | FEBRUARY | MARCH | APRIL | MAY | JUNE | JULY | AUGUST | SEPTEMBER | OCTOBER | NOVEMBERDECEM | BER TOTAL* |
|---------------|-------------------|--------------|-------------------|-----------------|-------------|--------------|-------------------|-----------|-------------------|-----------------|-----------------|---------------------|
| | 674 | 567 | 607 | 854 | 2728 | 3106 | 3391 | 1708 | 2845 | 1367 | 92 | 17939 |
| SUDAN | 1148 | 1103 | 1139 | 1612 | 5422 | 6429 | 6589 | 3618 | 4391 | 2341 | 178 | 33970 |
| NIGERIA | 350 / 647 | 195 | 148 / 220 | 152 / 232 | 205 | 222 | 143 / 198 | 125 | 107 / 175 | 163 / 245 | 319 / 427 | 2129 / 3284 |
| NOLKIA | 497 | 389 | 303 | 283 | 305 | 281 | 158 | 119 | 105 | 368 | 432 | 3240 |
| GHANA | 744 | 680 | 412 | 367 | 464 | 409 | 210 | 139 | 128 | 534 | 7776 | 4863 |
| | 147 | 71 | 19 | 12 | 34 | 55 / | 69 | 45 | 51 | 178 | 136 | 817 |
| TOGO | 191 | 103 26 | 40 | 27 22 | 92 66 | 81 57 | 236 42 | 80 30 | 70 57 | 209 | 212 31 | 1341 420 |
| BURKINA FASO | 10 | 29 | 21 | 32 | 83 | 86 | 46 | 48 | 64 | 102 | 37 | 558 |
| | 4 / | 4 | 4 | 0 | 2 / | 5 / | 23 | 77 | 176 | 139 | 45 | 479 |
| MALI | 5 | 5 | 5 | 0 | 6 | 5 | 43 25 | 178 19 | 301 | 205 37 | 72 | 829 141 |
| NIGER | 6 | / 0 | , 0 | , 0 | 4 / 4 | 5 | 40 | 30 | 30 | 83 | 38 | 236 |
| | 91 | 52 | 23 | 10 | 1 | 2 | 0 | 2 | 2 | 0 / | 3 1 | 187 |
| COTE D'IVOIRE | 91 | 52 | 24 | 10 | 3 | 5 | 1 | 3 | 2 | 0 | 5 / | |
| BENIN | 28 / 28 | 8 / 11 | 7 / 8 | 5 / 5 | 1 / 1 | 4 / 4 | 2 / 2 | 7 / 7 | 15 / 19 | 26 / 28 | 43 / / | 146 / 157 |
| BENIN | 0 | 0 | 0 | 0 | 0 | 2 | 5 | 7 | 5 | 4 | 0 | 23 |
| MAURITANIA | 0 | | 0 | | | 3 | 5 | 12 | 14 | 5 | 1 / | 40 |
| | 0 / | 0 / | 1 / | | 2 / | 1 / | 3 / | 2 / | 5 / | | 0 / | 15 |
| UGANDA | 0 | 0 | 1 | 1 | 3 | 4 | 4 | 3 | 5 | 0 | 0 | 0 |
| CAR | / | / | / | / | / | / | / | / | / | / | / / | 0 |
| | 0 | 0 / | 2 | 1 | 11 | 6 | 5 | 6 | 6 | 1 / | 2 0 | 40 |
| ETHIOPIA | 0 | 0 | 3 | 6 | 11 | 7 | 5 | 6 | 6 | 1 | 2 | |
| CAMEROON | / | / | / | / | / | / | / | 1 / 1 | / | / | / / | 1 / 1 |
| | 1 | | 3 | 3 | 4 | l . | 1 | | | | | 12 |
| KENYA | 1 | / | 3 | 3 | 4 | | 1 | / | / | / | / / | 12 |
| TOTAL* | 1804 / 2871 | 1312 | 1137 / 1876 | 1343 | 3363 | 3746 7356 | 3867 / 7380 | 2148 | 3397 / 5205 | 2346 | 1125 1 | 25589 / 45556 |
| | 28/1 | 2319 | 1870 | 2293 | 0337 | 7330 | 7380 | 4371 | 3203 | 3733 | 1792 | |
| % CONTAINED | | | | | | | | | | | | 56 |

* PROVISIONAL





Distribution of 45,555 Cases of Dracunculiasis Reported During January - November 2002*



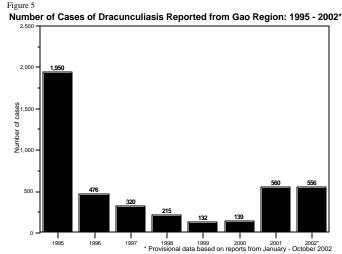
UGANDA (11) 8 100% 51 6

challenges in these three states as in Ghana and other programs' residual endemic areas: poor supervision, bad surveillance, and failure to contain effectively those Guinea worm cases that the program does know about. Overall, Nigeria reduced its cases by -34% in January-November 2002.

In **Togo**, where the peak transmission season extends from October through February, the number of cases reported was reduced by -24% in November, following a reduction of -32% in October 2002. Following monthly increases for most of the year, this downturn may reflect the impact of more effective isolation of cases in case containment centers, which Togo began using in August 2001. The 15 villages where this strategy was employed in November 2001 reported -89% fewer cases in November 2002. The village of Kpatala (Ogou Region), which experienced an explosive outbreak of 115 cases in November 2001, detected only 4 cases in November 2002, and Ogou Region, which reported more cases (830) than any other region in the country in 2001 has reduced its cases by -49% in January-November 2002. Togo's main endemic area now is Haho District, where reported cases have increased 369%, to 558, so far in 2002. Togo reportedly contained 85% of its cases in October 2002, but only 64% in November. Of the 136 cases that were contained in November, 96 were referred to a containment center. Overall, Togo reportedly contained 62% of its cases in 2001 and 61% so far in 2002. The presence of so many cases in Ghana's Zabzugu - Tatale District, on the border with Togo, is an extreme danger to Togo's Program, which has been surprised several times before as a result of weak surveillance and inattention in non-endemic or low endemic districts.

Mali's Gao and Tinmuktu Regions have reported increases in cases since 2001, eg. see figure 5, and are now the areas where transmission of the disease is the most intense. A total of 829 cases have been reported from Mali so far during 2002 and 93% of these cases have been reported from contiguous Gao (Gao Region), Ansongo (Gao Region), and Gourma Rharous (Timbuktu Region) Districts, where cases among nomadic Tamashek populations occur in common with similar groups in neighboring parts of Niger and Burkina Faso (see Guinea Worm Wrap-Up #128). Dr. Ernesto Ruiz-Tiben of The Carter Center/Global 2000 visited Mali from 26 November to 3 December to meet with officials in Bamako and Gao, including the national coordinator (Dr. Issa Degoga), and Global 2000's resident technical advisor (Dr. Mamdou Bathily), and to assess epidemiologic and programmatic aspects of activities in this area. He also attended a monthly meeting of Mali's Intersectoral Committee for Guinea Worm Eradication. He made

several urgent recommendations that are intended to strengthen the focus and effectiveness operations in this difficult area. Mali's Guinea Worm Eradication Program will hold its annual national review meeting in Gao during the week of January 21-25, and will invite national coordinators from the programs in Niger and Burkina Faso to attend. The U.S. Peace Corps has agreed to have four of its volunteers in Gao Region participate in eradication activities there. Mali has halted transmission of dracunculiasis in most of the remainder of the country. Of the 16 indigenous cases reported in Mopti Region in January-October 2002, 15 occurred in one village, and all but one were reportedly contained. Another 20 cases were imported into Mopti from Timbuktu or Gao Region.



reportedly contained 51% of its cases in 2001 and 57% so far in 2002.

VESTEERGARD-FRANDSEN DONATES FILTERS FOR MALI AND GHANA

Mr. Torben Vestergaard Frandsen, director of Vesteergard-Frandsen, has agreed to fabricate and ship free of charge 14,000 conical-shaped nylon filters to Mali and provide 500 square meters of nylon cloth to Ghana. This is Vestergaard-Frandsen's 2003 donation of 3,500 square meters of nylon cloth to the global campaign to eradicate dracunculiasis, and the third such donation, following donations of

3,000 square meters each in November 1998 and June 2000. Thank you Torben!!

IN BRIEF:

Benin reported 37 indigenous cases and 7 imported cases (6 from Togo, 1 from Ghana) in November. This is a